INDUSTRIAL SHELVING



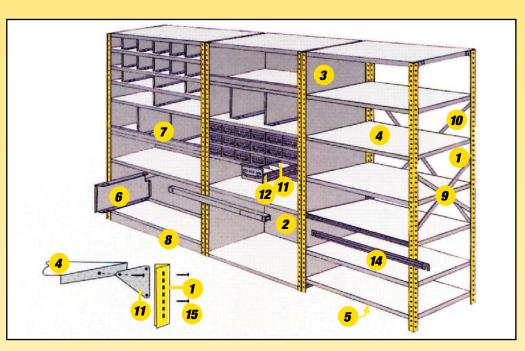
Ashford steel shelving is assembled into units to form rows of virtually any length, depth and height and is of sufficient strength to support mezzanine floors.

Ashford storage experts will design the correct shelving required to give you maximum space saving economy. You are offered a choice of open or closed shelving, arranged in a single row or back to back, single, double or triple tier installations, and what is more, you can dismantle and re-assemble this shelving at any time with unskilled labour. Ashford steel shelving is completely adjustable - the angle posts, back and side panels and shelves are punched with holes at 50.8mm centres. This allows for maximum vertical and horizontal adjustability while still retaining strength and rigidity.



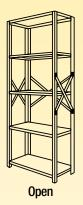
Components Parts

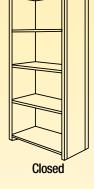
- 1. Angle upright
- 2. Back panel
- 3. Side panel
- 4. Shelf
- 5. Shelf reinforcing available
- 6. Shelf divider
- 7. Bin front
- 8. Kick plate
- 9. Side brace
- 10. Back brace
- 11. Gusset plate (if braces not used)
- 12. Tool tray (drawer)
- 13. Tool tray dividers
- 14. Label holder
- 15. Bolts and nuts



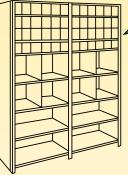
Information required - When placing orders or enquiries for steel shelving the following information is required:

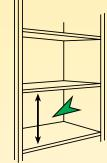
Open or closed ◆ single-faced or double-faced ◆ Distance between shelves ◆ Distance between bin-dividers and heights of bin fronts ◆ Full dimensions ◆ Whether kickplates, trays or label-holders are required ◆ Whether the erection is to be carried out by Ashford or not.











Double-faced

Distance between shelves

STANDARD DIMENSIONS OF STEEL SHELVING				
HEIGHTS	WIDTHS OF UNITS	DEPTHS (BACK TO FRONT)	HEIGHTS OF BIN - FRONTS (ALL WIDTHS)	HEIGHTS OF BIN - DIVIDERS (ALL DEPTHS)
1 905 mm	914 mm	229 mm	51 mm	152 mm
2 210 mm	-	305 mm	-	610 mm
2 515 mm	-	381 mm	-	in
-	-	457 mm	-	51 mm
-	-	610 mm	-	increments

Distance between bin - dividers and heights of bin fronts

Full dimensions

Other sizes available on request

Industrial Shelving is manufactured by Ashford Retail Equipment Company in South Africa and is readily available.



Ashford Retail Equipment Company *SOUTH AFRICA* P.O. Box 285 Saxonwold 2132 Tel: +27 11 740 9143 Fax: +27 11 740 5089 Cell: +27 84 443 0577 Email: ashreqco@iafrica.com Ashford Retail Equipment Co. (Pty) LTD AUSTRALIA P.O. Box 332 Rose Bay 2029 NSW Cell: 612 41 999 7450 Email: godfreyabraham@bigpond.com

www.ashfordsa.co.za